







## Our story, your experience

We develop and produce exclusive motorhomes for you every day.

Since 1967, the family-owned company Mega tekstil, under the protected brand MEGA MOBIL, has been dedicated to creating individual and innovative solutions - always with the goal of building you a motorhome where you can feel at home, even on the road.

MEGA MOBIL vans are exciting, intelligent, advanced, and custom-built campers that are revolutionizing the concept of mobile travel, tours, and camping.





page **04** 

MEGA **LOUNGE 540**  page **10** 

MEGA **CLASSIC 600**  page 18

MEGA CLASSIC 600 HUBBETT page 24

MEGA **SPORT 640**  page **30** 

MEGA **REVOLUTION 640**  page 36

MEGA **LOUNGE 640** 



page 44

MEGA CLASSIC 600 S page **52** 

MEGA **LOUNGE 680 S**  page 58

MEGA **RE-AKTIV 680 S**  page 64

MEGA **RE-AKTIV 680 S H4**  page 72

MEGA CLASSIC 600 MAX page **78** 

MEGA **RE-AKTIV 700 MAX** 





# MEGA LOUNGE 540

Experience redefined versatility with the Mega Lounge 540 – compact, convertible, and comfortably designed for an unparalleled travel experience.



Compact yet incredibly spacious, this marvel of modern engineering offers a seamless blend of agility and roominess, making it perfect for navigating bustling city streets or embarking on spontaneous road trips. Its innovative convertible design effortlessly transforms from a sleek, streamlined form into a luxurious haven on wheels, catering to your every comfort need.





### MEGA LOUNGE 540











Fresh water 80 I Waste water 80 I Gas LPG 20 I

Weight 2784 kg Total weight 3500 kg

#### Dimensions

Length 5413 mm Width (outside) 2050 mm Height (outside) 2590 mm

Seats 2 Sleeping places 2 Rear bed **1900** x **1440** mm







# MEGA CLASSIC 600

Compact yet versatile, the Mega Classic 600 has everything you need to conquer the world. It is the perfect balance of compactness, maneuverability. And It makes no compromises when it comes to comfort, thanks to its Latoflex folding bed.

### MEGA CLASSIC 600 TWIN



Despite its mid-range size, this model doesn't compromise on convenience or storage space. With its cleverly crafted interior, it exceeds expectations, offering everything you could wish for. This compact and maneuverable vehicle is designed to accommodate 2 and up to 4 passengers comfortably. Its 6-meter length makes it suitable for everyday use. Inside, you'll find a thoughtfully arranged kitchen and inviting seating area, complemented by the cozy LATOFLEX system transverse bed for a restful night's sleep. Adding to its appeal is the uniquely patented bathroom and ample storage solutions, ensuring your belongings and supplies are neatly stowed away.







### MEGA CLASSIC 600











Fresh water **80 I** Waste water **80 I** Gas **2** x **11 kg** 

Weight **2878 kg** Total weight **3500 kg** 

#### **Dimensions**

Length **5998 mm**Width (outside) **2050 mm**Height (outside) **2590 mm** 

Seats 4
Sleeping places 2+2
Rear bed 1910 x 1400 mm
Front bed 1800 x 900 mm (option)























Fresh water 80 I Waste water 80 I Gas LPG-tank 20 I

Weight 2878 kg Total weight 3500 kg

#### **Dimensions**

Length 5998 mm Width (outside) 2050 mm Height (outside) 2590 mm

Seats 2 Sleeping places 2 Rear bed **1910** x **1989/1380** mm















# MEGA CLASSIC 600 HUBBETT

The Mega Classic 600 Hubbett is the ultimate travel companion equipped with a drop-down bed for extra volume, effortless access to the storage compartment, and unparalleled nights of rest.



Its intelligently designed interior goes above and beyond expectations, delivering everything you could possibly desire. Boasting a standard electric bed, this nimble and compact vehicle comfortably accommodates 2 and up to 4 passengers. With its 6-meter length, it's perfectly suited for daily use. Inside, you'll discover a meticulously arranged kitchen and inviting seating area, complemented by a cozy bed for a tranquil night's sleep. Adding to its allure are the patented bathroom and ample storage solutions, ensuring your belongings and essentials are neatly organized and easily accessible.





### MEGA CLASSIC 600 HUBBETT











Fresh water 80 I Waste water 80 I Gas-free

Weight 3013 kg Total weight 3500 kg

#### **Dimensions**

Length 6358 mm Width (outside) 2050 mm Height (outside) 2590 mm

Seats 4 Sleeping places 2+2 Rear bed **1910** x **1400** mm Front bed 1800 x 900 mm (Option) Pop-up roof bed 2000 x 1300 mm (Option)







# MEGA SPORT 640

Engineered for adventure enthusiasts or sportsmen, the Mega Sport 640 Hubbett is equipped with an XL storage compartment and motorized drop-down bed to revolutionize your journey.



Meticulously crafted for enthusiasts seeking the perfect balance of comfort and utility. Featuring an expansive XL storage compartment and a seamlessly integrated motorized drop-down bed, this versatile vehicle redefines the art of exploration. Embrace the spacious sleeping area, ensuring a restful night's sleep after an exhilarating day of outdoor pursuits. With its innovative design and ample amenities, the Mega Sport 640 invites you to embark on limitless adventures with ease and style.







### MEGA SPORT 640











Fresh water 80 I Waste water 80 I Gas 2 x 11 kg

Weight 2985 kg Total weight 3500 kg

#### **Dimensions**

Length 6358 mm Width (outside) 2050 mm Height (outside) 2900 mm

Seats 4 Sleeping places 2+1 Rear bed **1910** x **2010/1780** mm Front bed 1800 x 900 mm (Option)













## MEGA REVOLUTION 640


Tailored for adventurers in search of expanded living space. The Mega Revolution 640 offers optimized storage, complemented by a motorized XL bed for a spacious cargo area.



Designed with a raised body to amplify living space and optimize storage, this vehicle caters specifically to taller individuals. With its motorized extra-large bed, it seamlessly transforms into a spacious storage compartment, perfect for stowing a motorcycle or two bicycles, ensuring ample room for all your adventure essentials.







## MEGA REVOLUTION 640

**MEGA REVOLUTION 640 OPEN** 











Fresh water 80 I Waste water 80 I Gas 2 x 11 kg

Weight 2953 kg Total weight 3500 kg

#### **Dimensions**

Length 6358 mm Width (outside) 2050 mm Height (outside) 2900 mm

Seats 4 Sleeping places 2+2 Rear bed **1910** x **2010/1780** mm Front bed **1120** x **1700** mm Back bed **1830** x **1940** / **1700** mm









## MEGA LOUNGE 640

Step into your on-the-road lounge with the Mega Lounge 640. Where every journey becomes ultimate relaxation.



The ultimate camper van combines comfort and functionality for unparalleled road adventures. With its spacious rear lounge, you'll enjoy a luxurious relaxation space to share unforgettable moments with family or friends. Its XL motorized bed ensures restorative sleep, ready to hit the road again the next day. With all the amenities of a motorhome, the Mega Lounge 640 is your mobile home, where every km becomes a new experience of comfort and freedom.







## MEGA LOUNGE 640











Fresh water 80 I Waste water 80 I Gas 1 x 11 kg

Weight 2957 kg Total weight 3500 kg

#### **Dimensions**

Length 6358 mm Width (outside) 2050 mm Height (outside) 2900 mm

Seats 2 Sleeping places 2 Rear bed **1920** x **2000/1780** mm











## Colours



Vehicles









Painted Imperial Blue



Painted Stone Grey



Painted Expedition Grey



Painted Titian Red

BOXER



Painted Thunder Grey



Painted Iron Grey



Painted Artense Grey



Painted Graphite Grey

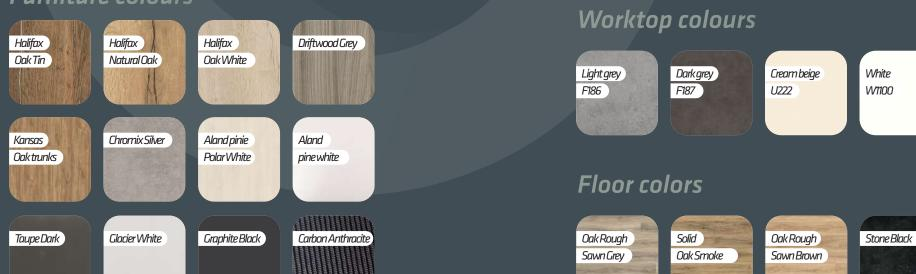


Golden White Pearl

### **Textile colours**



### **Furniture** colours



Graphite

U961



## MEGA CLASSIC 600 S

Compact yet spacious, with powerful MAN or VW engines, automatic transmission options, and 4x4 capability for limitless exploration.

MEGA CLASSIC 600 S HUBBETT

MEGA CLASSIC 600 S LOUNGE



"The MegaClassic 600 S, now available on a MAN/VW chassis, ensuring unparalleled comfort on the road without compromising convenience or storage space. Despite its midrange size, this model doesn't compromise on convenience or storage space. Now available on a MAN/VW chassis, it offers unparalleled comfort on the road. With its cleverly crafted interior, it exceeds expectations, offering everything you could wish for.





## MEGA CLASSIC 600 S HUBBETT











Fresh water **80 I** Waste water **40 I** Gas **LPG-Tank 20 I**  Seats 4
Sleeping places 2+2
Weight 3020 kg
Total weight 3500 kg

#### **Dimensions**

Length **5986 mm** Width (outside) **2040 mm** Height (outside)) **2590 mm** 

Rear bed 1900 x 1450 mm Front bed 1800 x 900 mm (Option) Pop-up roof bed 2000 x 1300 mm (Option)







## MEGA CLASSIC 600 S LOUNGE











Fresh water 80 I Waste water 40 I Gas LPG-Tank 20 I

Weight 3180 kg Total weight 3500 kg

#### **Dimensions**

Length 5986 mm Width (outside) 2040 mm Height (outside) **2590 mm** 

Seats 2 Sleeping places 2 Rear bed 1900 x 1450 mm







# MEGA LOUNGE 680 S

Embark on a journey of unparalleled luxury and adventure with the Mega Lounge 680 S - where comfort meets sophistication, and every moment is an unforgettable experience.



Presenting the Mega Lounge 680 S, a peerless addition to the realm of camper vans, meticulously crafted for discerning travelers who prioritize comfort and sophistication. Featuring a generously spacious rear lounge complemented by a front dinette capable of hosting four, each detail speaks to impeccable craftsmanship and thoughtful design. With an abundance of storage solutions, organizing essentials becomes effortless, while the lavish seating arrangements invite cozy gatherings and memorable evenings of shared entertainment. For those with a taste for adventure, the optional 4x4 capability promises to unlock new horizons, ensuring that every journey is filled with boundless exploration and unforgettable experiences.





## MEGA LOUNGE 680 5











Fresh water 80 I Waste water 2 x 40 l Gas LPG-Tank 20 I

Weight 3007 kg Total weight 3500 kg

#### **Dimensions**

Length 6830 mm Width (outside) 2040 mm Height (outside) 2590 mm

Seats 4 Sleeping places 4 Rear bed **1910** x **1950** mm Front bed **1800** x **1000** mm **(Option)** 









## MEGA RE-AKTIV 680 S

Experience unrivaled comfort and versatility with the Mega Re-Aktiv 680 S: timeless design, XL drop-down bed, ample storage, and all-season insulation.



Discover the Mega Re-Aktiv 680 S, a vehicle that leaves no room for compromise: with its timeless design, maximum comfort, and incredible interior space, it meets the most demanding expectations. Engineered to satisfy even the most extravagant needs, this vehicle offers an unparalleled travel experience. Additionally, it comes standard with a drop-down XL bed for peaceful nights, a massive storage compartment for optimal organization, and high-performance insulation for year-round use, allowing you to enjoy every adventure regardless of the weather. With an optional 4x4 version available, its versatility knows no bounds, ready to conquer any terrain.





### MEGA RE-AKTIV 680 5











Fresh water 80 I Waste water 2 x 40 l Gas **2** x **11** kg

Weight 3007 kg Total weight 3500 kg

#### Dimensionsn


Length 6830 mm Width (outside) 2040 mm Height (outside) **2590 mm** 

Seats 4 Sleeping places 2 +1 Rear bed **1700** x **2000** mm Front bed 1800 x 1000 mm (option)










## MEGA RE-AKTIV 680 S H4

Experience uncompromising luxury and versatility with the Mega Re-Aktiv 680 S H4 – where every journey is a masterpiece.



Introducing the Mega Re-Aktiv 680 S H4, a vehicle that epitomizes luxury without compromise. With its timeless design, exceptional comfort, and spacious interior, it exceeds the highest expectations. Engineered to cater to even the most extravagant needs, this vehicle ensures an unmatched travel experience. What's more, it features a standard drop-down XL bed for peaceful nights, ample storage compartments for optimal organization, and high-performance insulation for year-round comfort, ensuring enjoyable adventures in any weather. Plus, it's also available with an optional H4 roof raise, enhancing onboard space to new heights. And with the option for 4x4 capability, its versatility knows no bounds, ready to conquer any terrain.















Fresh water **80 I**Waste water **2 x 40 I**Gas **2 x 11 kg** 

Weight **3312 kg** Total weight **4100 kg** 

#### **Dimensions**

Length **6830 mm** Width (outside) **2040 mm** Height (outside) **2590 mm** 

Seats 4
Sleeping places 2 +1
Rear bed 1700 x 2000 mm
Front bed 1800 x 1000 mm (Option)





## Colours



Vehicles









Series Candy White



Painted Light grey



Metallic Deep Black -Pearleffekt



Metallic Indium grey



Metallic Oyster Silver

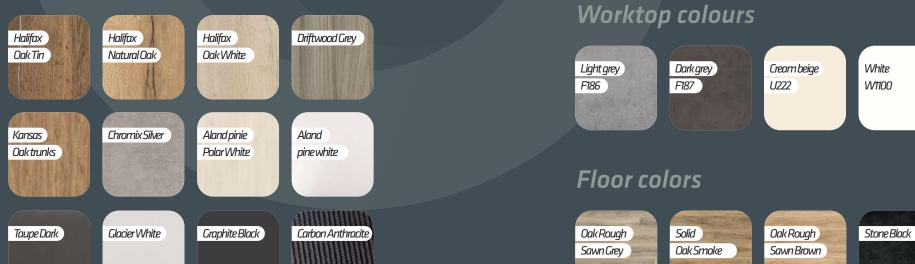


Metallic Pale Cooper

### **Textile colours**



### **Furniture** colours



Graphite

U961



# MEGA CLASSIC 600 MAX

The Mega Classic 600 MAX Hubbett is now available on Mercedes Sprinter 6m.

MEGA CLASSIC 600 MAX HUBBETT



Experience the pinnacle of luxury and convenience embodied in the Mega Classic 600 MAX Hubbett, meticulously crafted on the Mercedes Sprinter 6m chassis and boasting an electrically operated drop-down bed.

This vehicle represents the perfect fusion of opulence and practicality, delivering unmatched comfort and maneuverability. Engineered with unwavering reliability, it stands ready to conquer every adventure, further enhanced by the optional 4x4 system, ensuring you're fully equipped to embrace the journey ahead, no matter where it may lead.





In this kitchen, everything has its place, with ample storage and sturdy hinges for easy access. page **76** 







Fresh water **80 l** Waste water **40 l** Gas **LPG-Tank 20 l** 

Weight **3007 kg** Total weight **3500 kg** 

### **Dimensions**

Length **5932 mm** Width (outside) **2040 mm** Height (outside) **2590 mm** 

Seats 4
Sleeping places 2 +1
Rear bed 1900 x 1450 mm
Front bed 1800 x 1000 mm (option)









## MEGA RE-AKTIV 700 MAX

Luxurious, comfortable, and versatile, you'll love the Mega Re-Aktiv 700 MAX built on the Mercedes-Benz Sprinter platform.



The Mega Re-Aktiv 700 MAX embodies precious qualities: elegant, meticulously finished, and exceedingly comfortable. It also boasts off-road capabilities with its 4x4 version featuring all-wheel drive and a 9-speed automatic transmission. No compromises have been made. MegaMobil's expertise shines through in this high-end camper van. Developed for those who value comfort and spontaneous adventures: a spacious bed adjustable in height, a revolutionary patented bathroom, a cozy living space, and ample storage.







## MEGA RE-AKTIV 700 MAX MEGA MOBIL









Fresh water 80 I Waste water 2 x 40 l Gas **2** x **11** kg

Weight 3190 kg Total weight 3880 kg

### **Dimensions**

Length 6997 mm Width (outside) 2040 mm Height (outside) 2590 mm

Seats 4 Sleeping places 2 +1 Rear bed **1950** x **1780** mm Front bed 1850 x 900 mm (Option)



### Colours



Vehicles







Series Jupiter Red



Series Blue-grey



Series Arctic White



Series Iron Blue



Aluminium Cavansite Blue



Metallic Tenorite Grey



Metallic Selenite Grey



Metallic Obsidian Black

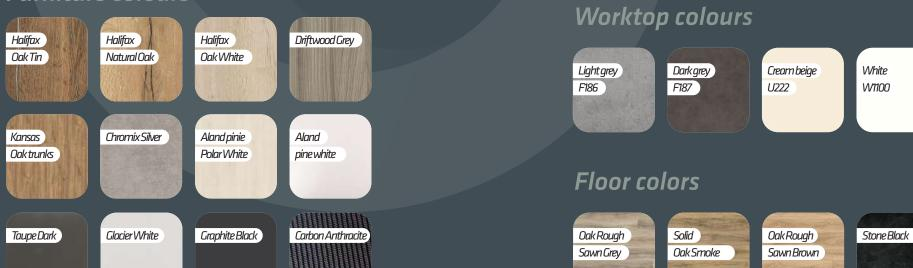


Metallic High Tech Silver

### **Textile colours**



### **Furniture** colours



Graphite

U961

### **MEGA** *MOBIL* partner:

Mega Mobil® Mega tekstil, d.o.o. Kolodvorska ulica 31b 2310 Slovenska Bistrica

Slovenia



mega-mobil.eu

TEL: +386 (0)2 80 50 415 MOBIL: +386 (0)41 627 756 SLO MOBIL: +386 (0)40 665 437 EU EMAIL: info@megamobil.si



shop.megamobil.si



Instagram/megamobil.si







This catalog is for illustrative purposes only. Photos in this catalog may show some elements that are not part of the standard equipment or products that are only offered in certain markets. Products may change for technical or commercial reasons due to other regulations. Errors and omissions excepted. Please contact your selected specialist dealer for detailed information before purchasing.